

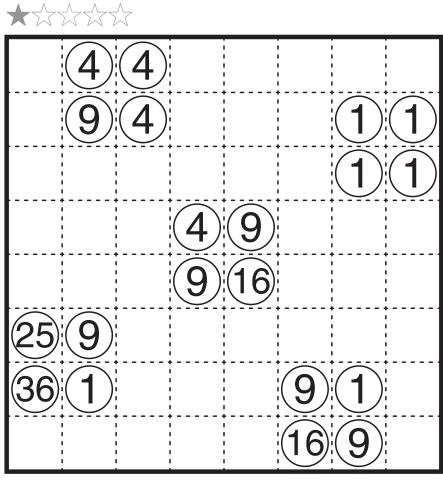
WEEK 40

VARIETY

Grant Fikes Araf Takeya Saikachi Tapa (Islands) Tom Collyer Masyu Teddy Tan Thermo-Sudoku Sam Cappleman-Lynes Skyscrapers Prasanna Seshadri Statue Park (Twilight)

GRANDMASTER PUZZLES

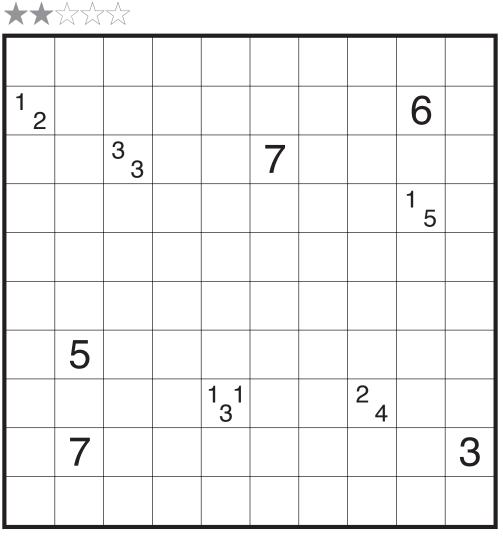





Squares


Tapa (Islands) by Takeya Saikachi

Rules: Standard Tapa Rules. Also, similar to Nurikabe, each Tapa clue cell is part of an island of horizontally and vertically connected white cells and the area of the island must be one of the numbers in the clue (as an example, if a clue is 1 5, then the island containing that clue must be either 1 cell or 5 cells large). Islands are allowed to touch diagonally. No island can contain more than one number clue cell, but there may be islands without any number clues in the grid.

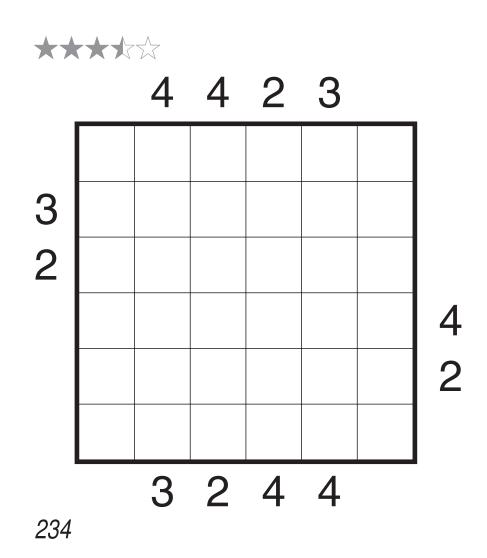








20-20 Vision



Statue Park (Twilight) by Prasanna Seshadri

Rules: Standard Statue Park rules. Also, the numbers in the black circles show the number of spaces not occupied by pentominoes in orthogonally and diagonally adjacent cells. The numbers in the white circles show the number of spaces occupied by pentominoes in orthogonally and diagonally adjacent cells.

