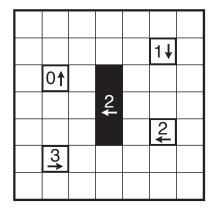
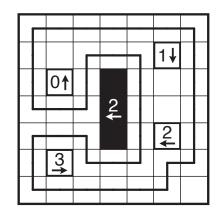
Castle Wall (with Towers) instructions

This puzzle is a variation of Castle Wall

Standard Castle Wall Rules: Draw a single closed loop
(without intersections or crossings) passing through some empty cells
in the grid. The grid contains some bordered or colored cells that cannot
be part of the loop. Black cells must be outside the loop;
white cells (with heavy borders) must be inside the loop.
Numbers and arrows refer to the total sum of the lengths
of loop segments in the given direction. (An equivalent way
to understand these values is to count the number of cell borders
crossed by the loop in that direction.)

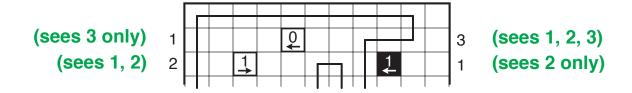




+ Towers Variation:

Also, the numbers outside the grid show the number of empty cell segments visible in that direction (ignore all clue cells and all cells used by the loop).

A segment of length N in a given direction is taken as a building of height N. Buildings of height N block the view of all buildings behind them of equal or lesser height.



16/03/02:

Castle Wall (with Towers) by Prasanna Seshadri Theme: 25 years from 1991/03/02 to 2016/03/02

